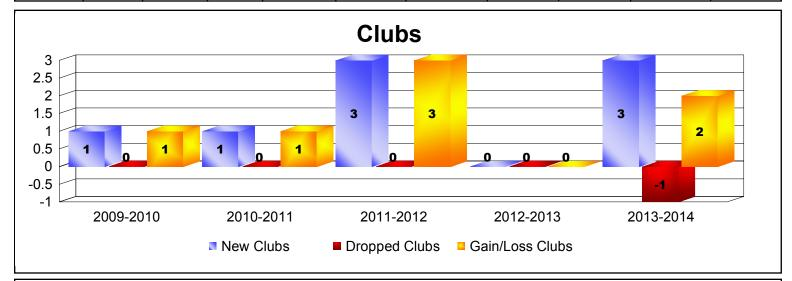
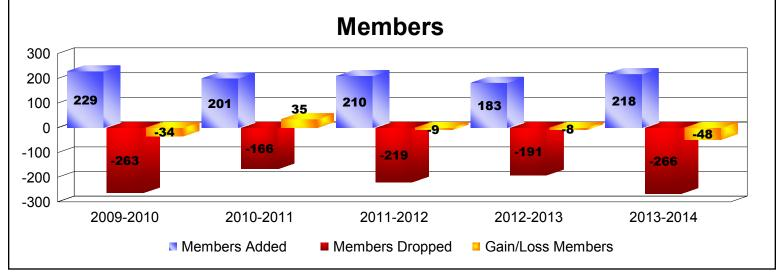
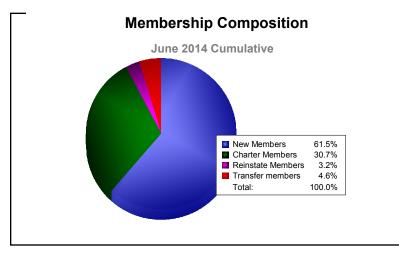
District 18 L

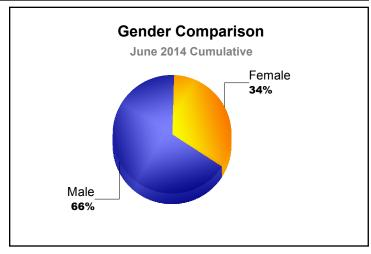
As of June 2014 Cumulative

Year	New Clubs	Dropped Clubs	Gain/ Loss Clubs	New Members	Charter Members	Reinstate Members	Transfer Members	Total Member Added	Total Members Dropped	Gain/ Loss Members
2009-2010	1	0	1	154	53	10	12	229	-263	-34
2010-2011	1	0	1	159	29	5	8	201	-166	35
2011-2012	3	0	3	113	76	5	16	210	-219	-9
2012-2013	0	0	0	165	0	3	15	183	-191	-8
2013-2014	3	-1	2	134	67	7	10	218	-266	-48
Average	2	0	1	145	45	6	12	208	-221	-13









MBR0065 Page 1 of 1 9/2/2014 12:31:36PM